

TPSBU150 SERIES

150W Open Frame Type

Features:

- Wide Operating Voltage 90 to 260 VAC,47 to 63 Hz
- Internal EMI filter
- Single Output
- Active Power Factor Correction
- Power Fail Detect (Optional)
- Over Voltage Protection (Crowbar Design)
- Synchronous Rectification
- Class I
- 2 year warranty

Electrical Characteristics:

Vin	Safety Approvals Input Voltage Range		100~240VAC
•	Operate Voltage Range		90~260VAC
fin	Input Frequency		47~63Hz
PF	Power Factor Correction	lo=Full load, Vin=240VAC	0.95~1
Ро	Output Power Range		See rating chart
Vo	Output Voltage Range		See rating chart
lo	Output Current Range		See rating chart
lil	Input Current (Low Line)	lo=Full load, Vin=100VAC	2.0A (max.)
lih	Input Current (High Line)	lo=Full load, Vin=240VAC	2.0A (max.)
L.	Low Line Inrush Current	lo=Full load, 25°C, Cool start, Vin=115VAC	54A (max.)
Po Vo Io Iii Iiih Ir Eff REG-i REG-i REG-o OVP OCP Ttr Th Ts Vp-p	High Line Inrush Current	lo=Full load, 25°C, Cool start, Vin=230VAC	108A (max.)
Eff	Efficiency	lo=Full Load, Vin=230VAC	85~90%
REG-i	Line Regulation	lo=Full Load	0.5~1%
REG-o	Load Regulation	Vin=230VAC	2~5%
OVP	Over Voltage Protection	Over Voltage Protection	112~132%
OCP	Over Current Protection	Over Current Protection	110~150%
Ttr	Time of Transient Response	lo=Full Load to Half Load, Vin=100VAC	4mS (max.)
Th	Hold-Up Time	lo=Full Load, Vin=110VAC	16mS (min.)
Ts	Start Up Time	lo=Full Load, Vin=100VAC	3S (max.)
Vp-р	Ripple & Noise(Peak to Peak)	Full Load, Vin=90VAC	1% (max.)
llk	Safety Ground Leakage Current	Vin=240VAC/60Hz	0.75mA (max.)
тс	Temperature Coefficient	All output	±0.04%/°C
Pno	No-Load Power Consumption	No load, Vin=230VAC	See rating chart
Vps	Dielectric Withstanding Voltage for Primary to secondary	Primary to secondary	4242VDC (min.)
Vpg	Dielectric Withstanding Voltage for Primary to PE	Primary to PE	2837VDC (min.)
Ris	Isolation Resistance	Test Voltage=500VDC	50M Ω (min.)





- Electrical Test & Measurement

- Communication equipment

Application: - Industrial PC

Instruments

- AV equipment

UL/c-UL(UL 60950-1:2nd Edition) TUV/GS(EN 60950-1:2nd Edition)

Environmental

То	Operating Temperature	See derating curve
Ts	Storage Temperature	-40~85°C
Но	Operating Humidity	0~95%
Hr	Storage Humidity	0~95%
MTBF	Operating Temperature at 25°C, alculated per MIL-HDBK-217F	0.1M Hrs (min.)
Pd	Derate linearly from 100% load at 50°C to 50% load at 70°C	

Total Power International, Inc



핟 Total Power International, Inc.

TPSBU150 SERIES

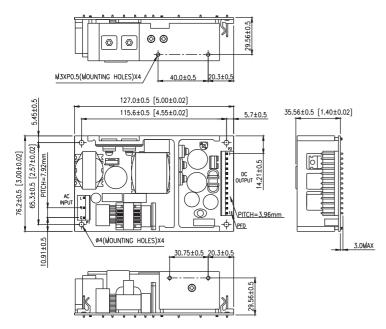
Output Voltage And Current Rating Chart (Single Output):

Model Number	Output Voltage	Output Current	Total Regulation	Max. Output Power	Pno (max.)
TPSBU150-104	9 VDC	16.0 A	5%	144W	3W
TPSBU150-105	12 VDC	12.5 A	5%	150W	3W
TPSBU150-106	15 VDC	10.0 A	5%	150W	3W
TPSBU150-107	18 VDC	8.33 A	4%	150W	3W
TPSBU150-108	24 VDC	6.25 A	3%	150W	3W
TPSBU150-109	30 VDC	5.00 A	2%	150W	3W
TPSBU150-110	36 VDC	4.17 A	2%	150W	3.5W
TPSBU150-111	48 VDC	3.13 A	2%	150W	3.5W

PIN CHART

PIN MODEL	1	2	3	4	5	6	7	8	9	10	11	12	13 (Optional)
TPSBU150-1XX	OUT	OUT	OUT	OUT	OUT	OUT	RTN	RTN	RTN	RTN	RTN	RTN	PFD

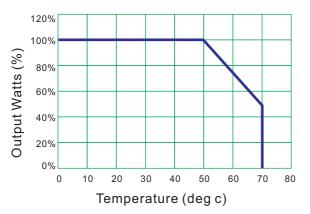
Mechanical Specifications:



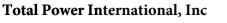
Note:

- 1. Dimensions are shown in mm.
- 2. Weight: 390gs approx.
- 3. Input connector mates with Molex housing 09-52-4054 and Molex 2478 series crimp terminal.
- 4. Output connector mates with Molex housing 09-52-4134 and Molex 2478 series crimp terminal.

Derating Curve :



- 1. Operating Temperature: 0 to 70°C
- 2. Derate linearly from 100% load at 50°C to 50% load at 70°C



Toll Free: 877-646-0900

